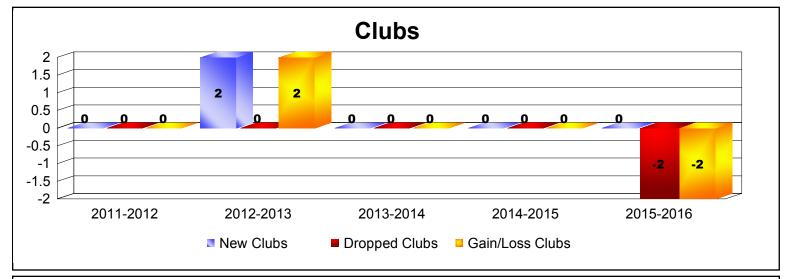
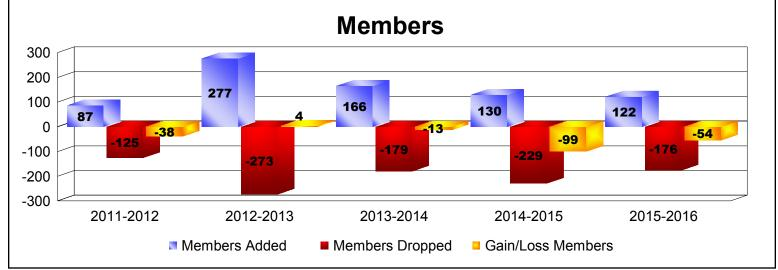
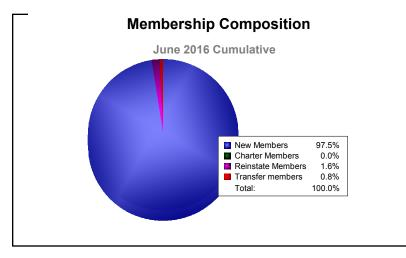
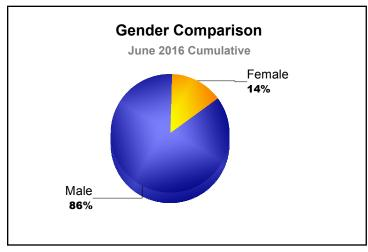
District 104E6 As of June 2016 Cumulative

Year	New Clubs	Dropped Clubs	Gain/ Loss Clubs	New Members	Charter Members	Reinstate Members	Transfer Members	Total Member Added	Total Members Dropped	Gain/ Loss Members
2011-2012	0	0	0	67	0	1	19	87	-125	-38
2012-2013	2	0	2	221	42	5	9	277	-273	4
2013-2014	0	0	0	154	1	7	4	166	-179	-13
2014-2015	0	0	0	129	1	0	0	130	-229	-99
2015-2016	0	-2	-2	119	0	2	1	122	-176	-54
Average	0	0	0	138	9	3	7	156	-196	-40









MBR0065 Page 1 of 1 9/15/2016 10:45:14AM